

# Visual guidelines











Use the primary version of the logo when possible - on white or light backgrounds.

Use the negative version of the logo on black or dark backgrounds.

Use the white monochrome version of the logo when needed on dark backgrounds.

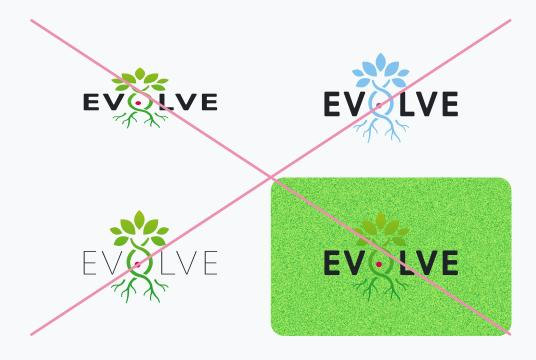
Use the black monochrome version of the logo on light background - only if needed.



The EVOLVE logo has a strong visual connection to the Euro-BioImaging logo to mark the project's filiation with the research infrastructure. Use the RGB-version of the logo for screens (web, PPT etc.) and the CMYK-version for print (posters, flyers etc.)

Download all the EVOLVE logos here.







**Safe space:** ensure that the logo is surrounded by a clear area whose size is determined by the letter E from the logo. The safe space is proportional to the size of the logo.



Do not skew or change the logo's shape, color, or proportions. Ensure that the logo is visible enough against the background

PRIMARY PALETTE							
Use mainly these colors when creating EVOLVE documents or	HEX	#9bc433	#13a337	#202428	#f8f9fa	#225470	#e4e5e6
	RGB	155/196/51	19/163/55	32/36/40	248/249/250	34/84/112	228/229/230
assets.	СМҮК	48/0/93/0	80/3/100/0	80/67/57/73	3/2/2/0	89/57/36/23	13/8/9/0
SECONDARY PALETTE							
Use these colors to create highlights,	HEX	#27bcb7	#ed90b0	#81c3ee	#985f99	#fc9f5b	
accents, and compliment the	RGB	39/188/183	237/144/176	129/195/238	152/95/153	252/159/91	
primary palette.	СМҮК	70/0/35/0	2/56/10/0	51/9/0/0	48/70/10/0	0/47/67/0	



The project's typeface, Source Sans 3, should be used in all texts, documents and assets (PPT, web, posters etc.).

### **Typeface family**

Source Sans 3 Light Source Sans 3 Light Italic

Source Sans 3 Regular Source Sans 3 Italic

Source Sans 3 Semibold Source Sans 3 Semibold Italic

Source Sans 3 Bold Source Sans 3 Bold Italic

**Hierarchy suggestion** 

### **HEADING: SOURCE SANS 3 BOLD**

**Subheading: Source Sans 3 Bold** 

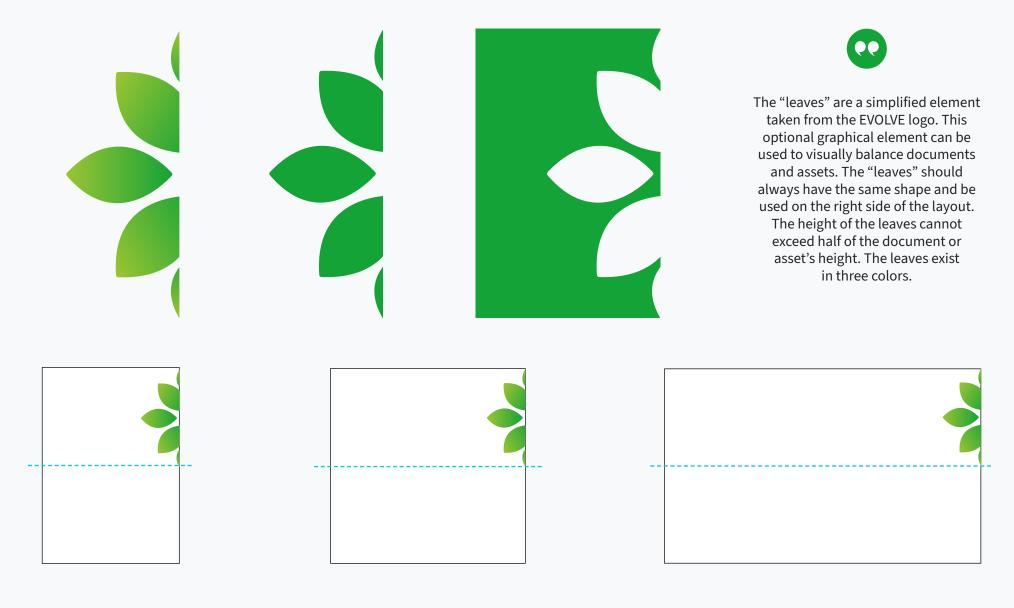
Body Text: Source Sans 3 Regular Highlights: Source Sans 3 Italic



The corners can be used as an additional optional graphical element to frame a page or an asset. They are always used in the upper right corner and/or the lower left corner. They can be used as a pair or a single element, either in the upper or lower corner. The corners exist in three colors. The shape, proportions, and colours of the corners cannot be changed.



Download the EVOLVE graphical elements **here**.



Download the EVOLVE graphical elements **here**.



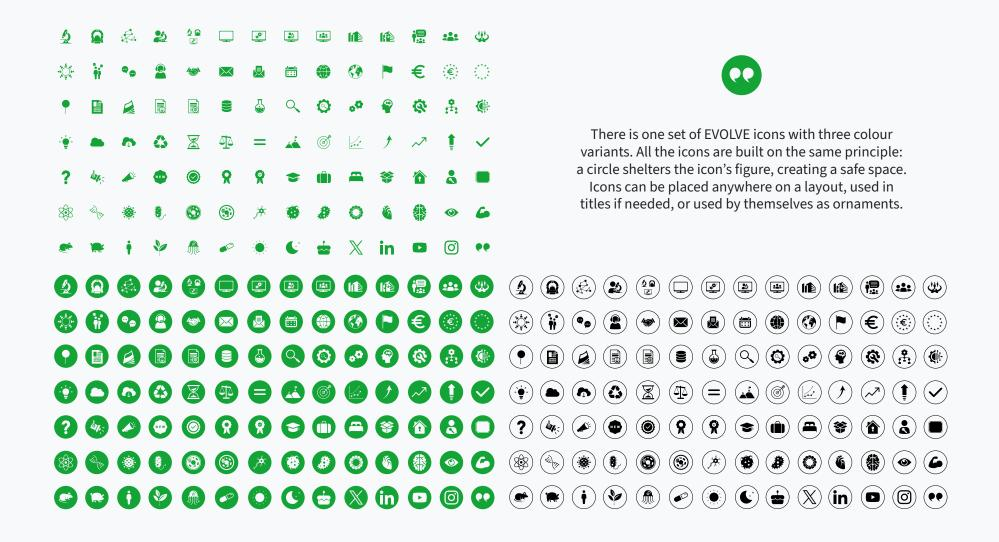
The EVOLVE pattern consists of roots that symbolise the growth and evolution of both the project and Euro-BioImaging. The pattern is an optional graphical element that can be used against a background to create visual depth.



This pattern is designed to be used on darker backgrounds.

This pattern is designed to be used on lighter backgrounds.

Download the EVOLVE patterns here.



Download all EVOLVE icons here.



Using the #EVOLVEproject hashtag on social media unifies our content and boosts visibility, making it easier for others to find and engage with our work. strengthen our project's presence and impact.

## #EVOLVEproject

### Social media card with roots

1080x1080px





There are two template versions of the EVOLVE social media card with the dimensions 1080x1080px.

### Social media card with leaves

1080x1080px





The templates are made in Canva so other team members can make their own social media cards.

### Social media card with roots

1920x1080px



### Social media card with leaves

1920x1080px



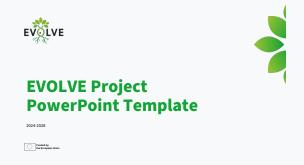


There are two template versions of the EVOLVE social media card with the dimensions 1920x1080px.



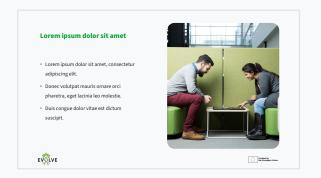
This template will work better if the card is showcased on a PPT.

### **PowerPoint Template**













Download the EVOLVE PowerPoint template here.



**#EVOLVEproject** 



Funded by the European Union